

Dorsey Wright[®] International Momentum Trust

Series 7

A 15 Month Unit Investment Trust

Investment Objective

The trust seeks to provide investors with the possibility of capital appreciation. There is no guarantee that the investment objective of the trust will be achieved.

Investment Strategy

The trust seeks to achieve its objective through investment in equity securities of foreign companies. The portfolio was selected by Dorsey, Wright & Associates based primarily on relative strength (momentum). Relative strength is a technical analysis tool that measures a security's performance relative to other securities in the same industry, a competitive industry, a benchmark or a broad market index. Relative strength is a momentum technique that relies on unbiased, unemotional and objective data, rather than biased forecasting and subjective research. Relative strength is a way of recording historic performance patterns, and the portfolio consultant uses relative strength signals as a trend indicator for current momentum and future performance trends of a security versus another one.

Portfolio selection includes but is not limited to the following:

- Begin With Foreign Stocks Traded on U.S. Exchanges
- Apply Relative Strength Rankings
- Equally Weight 50 Strongest Companies Based on Rankings System

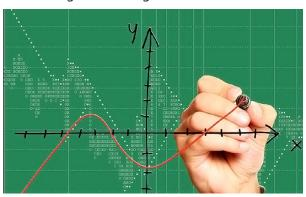
About Dorsey, Wright & Associates

Dorsey, Wright & Associates (DWA) is a registered investment advisory firm and has been a leading advisor to financial professionals on Wall Street and investment managers worldwide. Dorsey Wright offers comprehensive investment research and analysis through their Global Technical Research Platform and provides research, modeling and indexes which apply Dorsey Wright's expertise in Relative Strength to various financial products. Dorsey Wright's expertise is technical analysis. The Company uses Point & Figure Charting, Relative Strength Analysis, and numerous other tools to analyze market data and deliver actionable insights.

Description of Portfolio

INCEPTION DATE:	April 12, 2017
TERMINATION DATE:	July 12, 2018
INITIAL OFFER PRICE	\$10.00
MINIMUM INVESTMENT	100 units (may vary by selling firm)
NUMBER OF ISSUES:	50

DWA Point & Figure Charting



DISTRIBUTIONS:1	MONTHLY (if any)
EST. NET ANNUAL 1ST YR DISTRIBUTIONS: ²	\$0.1065 (per unit)
CUSIP (CASH):	83186U 105
CUSIP (REINVESTMENT):	83186U 113
FEE-BASED CUSIP (CASH):	83186U 121
FEE-BASED CUSIP (REINVESTMENT):	83186U 139
TICKER:	SMDWGX

Sales Charges³ (based on a \$10 public offering price)

Standard Accounts

Transactional Sales Charge:	Initial	1.00%
	Deferred	1.45%
Creation & Development Fee ³ :		0.50%
Maximum Sales Charge:		2.95%

The deferred sales charge is a charge of \$0.145 per unit and will be deducted in three monthly installments commencing on July 20, 2017. The initial and deferred sales fees do not apply to fee-based accounts. Please see the prospectus for sales charge details.

Fee/Wrap Accounts

Creation & Development Fee⁴:	\$0.05
Maximum Sales Charge:	\$0.05

Distributions, if any, will be made commencing on May 25, 2017. The estimated net annual distribution is expected to decline over time because a portion of the securities included in the portfolio will be sold to pay for organization costs, creation and development fee and deferred sales charge. Distributions will fluctuate as a result of unitholder redemptions in addition to securities being sold within the portfolio. Distributions are also subject to the ability of issuers to make dividend payments in the future.

²Estimated Net Annual First Year Distribution per unit is computed by dividing the estimated annual income of the underlying securities less the expense per unit by the number of units outstanding. The estimated net annual distributions for subsequent years are expected to be less than estimated distributions for the first year because a portion of the securities included in the trust portfolio will be sold during the first year to pay for organization costs, the creation and development fee and the deferred sales charge. The actual net annual distributions will vary with changes in the trust's fees and expenses and income of the underlying securities.

³Percentages are based on a \$10.00 per unit offering price. For unit prices other than \$10.00, percentages of initial sales charge, creation and development fee, and deferred sales charges will vary. Early redemption will still cause payment of the deferred sales charge. The table above shows the initial offering period sales charges only.

⁴The creation and development fee is a charge of \$.050 per unit collected at the end of the initial offering period. If the price you pay exceeds \$10 per unit, the creation and development fee will be less than 0.50%; if the price you pay is less than \$10 per unit, the creation and development fee will exceed 0.50%. In addition to the sales charges listed, UITs are subject to annual operating expenses and organization costs.

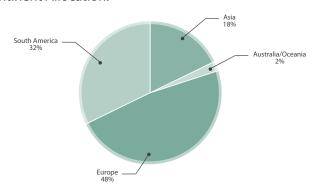
Investors should consider the trust's investment objective, risks, charges and expenses carefully before investing. The prospectus contains this and other information relevant to an investment in the trust. Please read the prospectus carefully before you invest. If a prospectus did not accompany this literature, please contact SmartTrust at (888) 505-2872 to obtain a free prospectus.

Volume Discounts

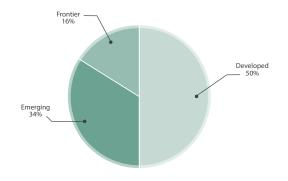
PURCHASE AMOUNT ⁵	SALES CHARGE
Less than \$50,000	2.95%
\$50,000 but less than \$100,000	2.70%
\$100,000 but less than \$250,000	2.45%
\$250,000 but less than \$500,000	2.20%
\$500,000 but less than \$1,000,000	1.95%
\$1,000,000 or greater	1.40%

⁵The volume discount is also applied on a unit basis utilizing a breakpoint equivalent in the above table of one unit per \$10. Please see the trust prospectus for full details. These discounts are only offered during the initial offering period.

Continent Allocation:



Market Classification:



Portfolio Holdings as of April 12, 2017:

FOURTY CECURITIES 100 2004				
EQUITY S	ECURITIES — 100.00%			
Consume	r Discretionary – 12.08%	Information	on Technology – 11.96%	
ADDYY	adidas AG	ASML	ASML Holding N.V.	
IDEXY	Industria de Diseño Textil, S.A.	DASTY	Dassault Systèmes	
IHG	InterContinental Hotels Group plc	NTES	NetEase Inc.	
LVMUY	LVMH Moët Hennessy	NICE	NICE Ltd.	
LVIVIOT	Louis Vuitton SE	TSM	Taiwan Semiconductor	
EDU	New Oriental Education & Technology Group Inc.		Manufacturing Company Ltd.	
SNE	Sony Corporation	TCEHY	Tencent Holdings Limited	
	r Staples – 4.00%	Materials		
Consume	Companhia Brasileira de	MT	ArcelorMittal	
CBD	Distribuição	CRH	CRH plc	
LRLCY	L'Oréal S.A.	GLNCY	Glencore plc	
Energy – 8	3.01%	PKX	POSCO	
PZE	Petrobras Argentina S.A. (5)	GOLD	Randgold Resources	
LUKOY	PJSC LUKOIL	SHI	Sinopec Shanghai Petrochemical Company Limited	
STO	Statoil ASA	6004	Sociedad Química y Minera	
TGS	Transportadora de Gas del Sur S.A.	SQM	de Chile S.A.	
Financials	- 17.98%	VALE	Vale S.A.	
AZSEY	Allianz SE	Real Estate – 4.00%		
712321	7 tillet 12 DE			
AXAHY	AXA SA		Cresud Sociedad Anónima	
AXAHY BBD	AXA SA Banco Bradesco S.A.	CRESY	Cresud Sociedad Anónima Comercial, Inmobiliaria, Financiera y Agropecuaria	
AXAHY BBD BMA	AXA SA Banco Bradesco S.A. Banco Macro S.A.		Comercial, Inmobiliaria, Financiera y Agropecuaria IRSA Inversiones y Representaciones	
BBD BMA GGAL	AXA SA Banco Bradesco S.A. Banco Macro S.A. Grupo Financiero Galicia S.A.	IRS	Comercial, Inmobiliaria, Financiera y Agropecuaria IRSA Inversiones y Representaciones Sociedad Anónima	
BBD BMA GGAL ITUB	AXA SA Banco Bradesco S.A. Banco Macro S.A. Grupo Financiero Galicia S.A. Itaú Unibanco Holding S.A.	IRS	Comercial, Inmobiliaria, Financiera y Agropecuaria IRSA Inversiones y Representaciones	
BBD BMA GGAL ITUB PUK	AXA SA Banco Bradesco S.A. Banco Macro S.A. Grupo Financiero Galicia S.A. Itaú Unibanco Holding S.A. Prudential plc	IRS	Comercial, Inmobiliaria, Financiera y Agropecuaria IRSA Inversiones y Representaciones Sociedad Anónima	
BBD BMA GGAL ITUB PUK SBRCY	AXA SA Banco Bradesco S.A. Banco Macro S.A. Grupo Financiero Galicia S.A. Itaú Unibanco Holding S.A. Prudential plc Sberbank of Russia	IRS Telecomn	Comercial, Inmobiliaria, Financiera y Agropecuaria IRSA Inversiones y Representaciones Sociedad Anónima nunication Services – 6.00%	
AXAHY BBD BMA GGAL ITUB PUK SBRCY WBK	AXA SA Banco Bradesco S.A. Banco Macro S.A. Grupo Financiero Galicia S.A. Itaú Unibanco Holding S.A. Prudential plc Sberbank of Russia Westpac Banking Corporation	IRS Telecomn DTEGY	Comercial, Inmobiliaria, Financiera y Agropecuaria IRSA Inversiones y Representaciones Sociedad Anónima nunication Services – 6.00% Deutsche Telekom AG	
AXAHY BBD BMA GGAL ITUB PUK SBRCY WBK	AXA SA Banco Bradesco S.A. Banco Macro S.A. Grupo Financiero Galicia S.A. Itaú Unibanco Holding S.A. Prudential plc Sberbank of Russia	IRS Telecomn DTEGY MBT	Comercial, Inmobiliaria, Financiera y Agropecuaria IRSA Inversiones y Representaciones Sociedad Anónima nunication Services – 6.00% Deutsche Telekom AG Mobile TeleSystems OJSC Singapore Telecommunications Ltd.	
AXAHY BBD BMA GGAL ITUB PUK SBRCY WBK Health Ca	AXA SA Banco Bradesco S.A. Banco Macro S.A. Grupo Financiero Galicia S.A. Itaú Unibanco Holding S.A. Prudential plc Sberbank of Russia Westpac Banking Corporation re – 2.01% GlaxoSmithKline plc	IRS Telecomn DTEGY MBT SGAPY	Comercial, Inmobiliaria, Financiera y Agropecuaria IRSA Inversiones y Representaciones Sociedad Anónima nunication Services – 6.00% Deutsche Telekom AG Mobile TeleSystems OJSC Singapore Telecommunications Ltd.	
AXAHY BBD BMA GGAL ITUB PUK SBRCY WBK Health Ca GSK Industrials	AXA SA Banco Bradesco S.A. Banco Macro S.A. Grupo Financiero Galicia S.A. Itaú Unibanco Holding S.A. Prudential plc Sberbank of Russia Westpac Banking Corporation re – 2.01% GlaxoSmithKline plc s – 12.02%	IRS Telecomn DTEGY MBT SGAPY Utilities – SBS	Comercial, Inmobiliaria, Financiera y Agropecuaria IRSA Inversiones y Representaciones Sociedad Anónima nunication Services – 6.00% Deutsche Telekom AG Mobile TeleSystems OJSC Singapore Telecommunications Ltd. 5.99% Companhia de Saneamento Básico	
BBD BMA GGAL ITUB PUK SBRCY WBK Health Ca GSK Industrials	AXA SA Banco Bradesco S.A. Banco Macro S.A. Grupo Financiero Galicia S.A. Itaú Unibanco Holding S.A. Prudential plc Sberbank of Russia Westpac Banking Corporation re – 2.01% GlaxoSmithKline plc s – 12.02% Deutsche Post AG	IRS Telecomn DTEGY MBT SGAPY Utilities –	Comercial, Inmobiliaria, Financiera y Agropecuaria IRSA Inversiones y Representaciones Sociedad Anónima nunication Services – 6.00% Deutsche Telekom AG Mobile TeleSystems OJSC Singapore Telecommunications Ltd. 5.99% Companhia de Saneamento Básico do Estado de São Paulo	
AXAHY BBD BMA GGAL ITUB PUK SBRCY WBK Health Ca GSK Industrials	AXA SA Banco Bradesco S.A. Banco Macro S.A. Grupo Financiero Galicia S.A. Itaú Unibanco Holding S.A. Prudential plc Sberbank of Russia Westpac Banking Corporation re – 2.01% GlaxoSmithKline plc s – 12.02%	IRS Telecomn DTEGY MBT SGAPY Utilities – SBS	Comercial, Inmobiliaria, Financiera y Agropecuaria IRSA Inversiones y Representaciones Sociedad Anónima nunication Services – 6.00% Deutsche Telekom AG Mobile TeleSystems OJSC Singapore Telecommunications Ltd. 5.99% Companhia de Saneamento Básico do Estado de São Paulo Empresa Distribuidora y	
BBD BMA GGAL ITUB PUK SBRCY WBK Health Ca GSK Industrials	AXA SA Banco Bradesco S.A. Banco Macro S.A. Grupo Financiero Galicia S.A. Itaú Unibanco Holding S.A. Prudential plc Sberbank of Russia Westpac Banking Corporation re – 2.01% GlaxoSmithKline plc s – 12.02% Deutsche Post AG Grupo Aeroportuario del Centro	IRS Telecomn DTEGY MBT SGAPY Utilities - SBS EDN	Comercial, Inmobiliaria, Financiera y Agropecuaria IRSA Inversiones y Representaciones Sociedad Anónima nunication Services – 6.00% Deutsche Telekom AG Mobile TeleSystems OJSC Singapore Telecommunications Ltd. 5.99% Companhia de Saneamento Básico do Estado de São Paulo Empresa Distribuidora y Comercializadora Norte S.A.	
AXAHY BBD BMA GGAL ITUB PUK SBRCY WBK Health Ca GSK Industrials DPSGY OMAB	AXA SA Banco Bradesco S.A. Banco Macro S.A. Grupo Financiero Galicia S.A. Itaú Unibanco Holding S.A. Prudential plc Sberbank of Russia Westpac Banking Corporation re – 2.01% GlaxoSmithKline plc s – 12.02% Deutsche Post AG Grupo Aeroportuario del Centro Norte, S.A.B. de C.V. Grupo Aeroportuario del Pacífico,	IRS Telecomn DTEGY MBT SGAPY Utilities - SBS EDN	Comercial, Inmobiliaria, Financiera y Agropecuaria IRSA Inversiones y Representaciones Sociedad Anónima nunication Services – 6.00% Deutsche Telekom AG Mobile TeleSystems OJSC Singapore Telecommunications Ltd. 5.99% Companhia de Saneamento Básico do Estado de São Paulo Empresa Distribuidora y Comercializadora Norte S.A.	
AXAHY BBD BMA GGAL ITUB PUK SBRCY WBK Health Ca GSK Industrials DPSGY OMAB	AXA SA Banco Bradesco S.A. Banco Macro S.A. Grupo Financiero Galicia S.A. Itaú Unibanco Holding S.A. Prudential plc Sberbank of Russia Westpac Banking Corporation re – 2.01% GlaxoSmithKline plc s – 12.02% Deutsche Post AG Grupo Aeroportuario del Centro Norte, S.A.B. de C.V. Grupo Aeroportuario del Pacífico, S.A.B. de C.V.	IRS Telecomn DTEGY MBT SGAPY Utilities - SBS EDN	Comercial, Inmobiliaria, Financiera y Agropecuaria IRSA Inversiones y Representaciones Sociedad Anónima nunication Services – 6.00% Deutsche Telekom AG Mobile TeleSystems OJSC Singapore Telecommunications Ltd. 5.99% Companhia de Saneamento Básico do Estado de São Paulo Empresa Distribuidora y Comercializadora Norte S.A.	

Risk Considerations

Unitholders can lose money by investing in this trust. An investment in units of the trust should be made with an understanding of the risks related to the trust, such as the following:

- Security prices will fluctuate. The value of your investment may fall over time.
- The financial condition of an issuer may worsen or its credit ratings may drop, resulting in a reduction in the value of your units. This may occur at any point in time, including during the initial offering period.
- The issuer of a security may be unwilling or unable to declare dividends in the future or may reduce the level of dividends declared. This may reduce the level of distributions the trust pays which could reduce your income and cause the value of your units to fall.
- A security may not experience the future performance trends expected of it. A security selected based on a relative strength/momentum investing strategy may not perform as it is expected to perform.
- The trust invests in securities of foreign issuers, which may include companies located in emerging and/or frontier markets. These risks may include market and political factors related to the company's foreign market, international trade conditions, less regulation, smaller or less liquid markets, increased volatility, differing accounting practices and changes in the value of foreign currencies.
- The trust is not actively managed. Except in limited circumstances, the trust will hold, and continue to buy, shares of the same securities even if their market value declines.
- The sponsor may offer successive Trusts with similar portfolios thereby allowing the investor to pursue the same strategy over a number of years. Investors should consider their ability to pursue investing in successive Trusts, if available. There may be tax consequences associated with investing in the Trust and rolling over an investment from one Trust to the next.