

# Dorsey Wright<sup>®</sup> International Momentum Trust

Series 9

### A 15 Month Unit Investment Trust

## **Investment Objective**

The trust seeks to provide investors with the possibility of capital appreciation. There is no guarantee that the investment objective of the trust will be achieved.

## **Investment Strategy**

The trust seeks to achieve its objective through investment in equity securities of foreign companies. The portfolio was selected by Dorsey, Wright & Associates based primarily on relative strength (momentum). Relative strength is a technical analysis tool that measures a security's performance relative to other securities in the same industry, a competitive industry, a benchmark or a broad market index. Relative strength is a momentum technique that relies on unbiased, unemotional and objective data, rather than biased forecasting and subjective research. Relative strength is a way of recording historic performance patterns, and the portfolio consultant uses relative strength signals as a trend indicator for current momentum and future performance trends of a security versus another one.

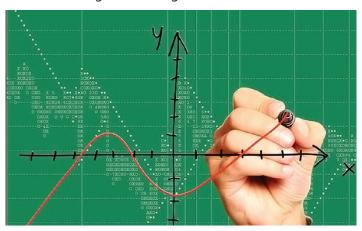
Portfolio selection includes but is not limited to the following:

- Begin With Foreign Stocks Traded on U.S. Exchanges
- Apply Relative Strength Rankings
- Equally Weight 50 Strongest Companies Based on Rankings System

## About Dorsey, Wright & Associates

Dorsey, Wright & Associates (DWA) is a registered investment advisory firm and has been a leading advisor to financial professionals on Wall Street and investment managers worldwide. Dorsey Wright offers comprehensive investment research and analysis through their Global Technical Research Platform and provides research, modeling and indexes which apply Dorsey Wright's expertise in Relative Strength to various financial products. Dorsey Wright's expertise is technical analysis. The Company uses Point & Figure Charting, Relative Strength Analysis, and numerous other tools to analyze market data and deliver actionable insights.

#### **DWA Point & Figure Charting**



### Description of Portfolio

INCEPTION DATE:	October 17, 2017		
TERMINATION DATE:	January 17, 2019		
INITIAL OFFER PRICE	\$10.00		
MINIMUM INVESTMENT	100 units (may vary by selling firm)		
NUMBER OF ISSUES:	50		
DISTRIBUTIONS:1	MONTHLY (if any)		
EST. NET ANNUAL 1ST YR DISTRIBUTIONS: <sup>2</sup>	\$0.1297 (per unit)		
CUSIP (CASH):	83188P 104		
CUSIP (REINVESTMENT):	83188P 112		
FEE-BASED CUSIP (CASH):	83188P 120		
FEE-BASED CUSIP (REINVESTMENT):	83188P 138		
TICKER:	SMDWIX		

Distributions, if any, will be made commencing on November 25, 2017. The estimated net annual distribution is expected to decline over time because a portion of the securities included in the portfolio will be sold to pay for organization costs, creation and development fee and deferred sales charge. Distributions will fluctuate as a result of unitholder redemptions in addition to securities being sold within the portfolio. Distributions are also subject to the ability of issuers to make dividend payments in the future.

<sup>2</sup>Estimated Net Annual First Year Distribution per unit is computed by dividing the estimated annual income of the underlying securities less the expense per unit by the number of units outstanding. The estimated net annual distributions for subsequent years are expected to be less than estimated distributions for the first year because a portion of the securities included in the trust portfolio will be sold during the first year to pay for organization costs, the creation and development fee and the deferred sales charge. The actual net annual distributions will vary with changes in the trust's fees and expenses and income of the underlying securities.

Investors should consider the trust's investment objective, risks, charges and expenses carefully before investing. The prospectus contains this and other information relevant to an investment in the trust. Please read the prospectus carefully before you invest. If a prospectus did not accompany this literature, please contact SmartTrust at (888) 505-2872 to obtain a free prospectus.

#### Sales Charges<sup>3</sup> (based on a \$10 public offering price)

Standard Accounts

Transactional Sales Charge:	Initial	0.00%
	Deferred	1.35%
Creation & Development Fee <sup>3</sup> :		0.50%
Maximum Sales Charge:		1.85%

The initial sales charge is paid at the time of purchase and is the difference between the total sales charge (maximum of 1.85% of the public offering price) and the sum of the remaining deferred sales charge and the total creation and development fee. When the public offering price per unit is less than or equal to \$10, you will not pay an initial sales fee. When the public offering price per unit is greater than \$10 per unit, you will pay an initial sales fee.

The deferred sales charge is a charge of \$0.135 per unit and will be deducted in three monthly installments commencing on January 20, 2018. The initial and deferred sales fees do not apply to fee-based accounts. Please see the prospectus for sales charge details.

#### Fee/Wrap Accounts

Creation & Development Fee <sup>4</sup> :	0.50%
Maximum Sales Charge:	0.50%

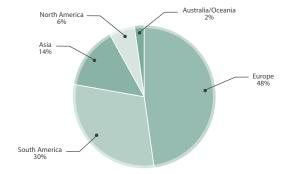
<sup>3</sup>Percentages are based on a \$10.00 per unit offering price. For unit prices other than \$10.00, percentages of initial sales charge, creation and development fee, and deferred sales charges will vary. Early redemption will still cause payment of the deferred sales charge. The table above shows the initial offering period sales charges only.

<sup>4</sup>The creation and development fee is a charge of \$.050 per unit collected at the end of the initial offering period. If the price you pay exceeds \$10 per unit, the creation and development fee will be less than 0.50%; if the price you pay is less than \$10 per unit, the creation and development fee will exceed 0.50%. In addition to the sales charges listed, UITs are subject to annual operating expenses and organization costs.

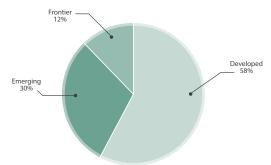
#### Portfolio Holdings as of October 17, 2017:

<b>EQUITY S</b>	ECURITIES — 100.00%		
	r Discretionary – 13.93%	PAC	Grupo Aeroportuario del Pacífico, S.A.B. de C.V.
ADDYY	adidas AG Ctrip.com International, Ltd.	ASR	Grupo Aeroportuario del Sureste,
IDEXY	Industria de Diseño Textil, S.A.	D1/251/	S.A.B. de C.V.
IHG	InterContinental Hotels Group plc	RYCEY	Rolls-Royce Holdings plc
	LVMH Moët Hennessy	RYAAY	Ryanair Holdings plc
LVMUY	Louis Vuitton SE		on Technology – 9.92%
EDU	New Oriental Education & Technology Group Inc.	ASML NICE	ASML Holding N.V.  NICE Ltd.
SNE	Sony Corporation	SEKEY	Seiko Epson Corporation
Consume	r Staples – 7.49%	TSM	Taiwan Semiconductor
DEO	Diageo plc	I SIVI	Manufacturing Company Ltd.
NSRGY	Nestle S.A.	TCEHY	Tencent Holdings Limited
UN	Unilever N.V.	Materials	– 16.00%
UL	Unilever plc	ACH	Aluminum Corporation of China Limited
Energy – 4	1.00%	AMCRY	Amcor Limited
PBR	Petróleo Brasileiro S.A.	MT	ArcelorMittal
TGS	Transportadora de Gas del Sur S.A.	BAK	Braskem S.A.
Financials – 20.15%		GLNCY	Glencore plc
AZSEY BCH	Allianz SE  Banco de Chile	SHI	Sinopec Shanghai Petrochemical Company Limited
BMA	Banco Macro S.A.	SQM	Sociedad Química y Minera de Chile S.A.
GGAL	Grupo Financiero Galicia S.A.	VALE	Vale S.A.
HDB	HDFC Bank Limited	Telecommunication Services – 7.97%	
ISNPY	Intesa Sanpaolo S.p.A.	DTEGY	Deutsche Telekom AG
ITUB	Itaú Unibanco Holding S.A.	MBT	Mobile TeleSystems OJSC
PUK	Prudential plc	TEO	Telecom Argentina S.A.
SBRCY	Sberbank of Russia	TFLNY	Telenor ASA
SWDBY	Swedbank AB	122111	
Health Ca	re – 2.01%	Utilities –	
NVO	Novo Nordisk A/S	EDN	Empresa Distribuidora y Comercializadora Norte S.A.
	5 – 12.04%	IBDRY	Iberdrola, S.A.
DPSGY	Deutsche Post AG	PAM	Pampa Energía S.A.
GOL	Gol Linhas Aéreas Inteligentes S.A.		

#### Continent Allocation:



#### Market Classification:



### **Risk Considerations**

Unitholders can lose money by investing in this trust. An investment in units of the trust should be made with an understanding of the risks related to the trust, such as the following:

- Security prices will fluctuate. The value of your investment may fall over time.
- The financial condition of an issuer may worsen or its credit ratings may drop, resulting in a reduction in the value of your units. This may occur at any point in time, including during the initial offering period.
- The issuer of a security may be unwilling or unable to declare dividends in the future or may reduce the level of dividends declared. This may reduce the level of distributions the trust pays which could reduce your income and cause the value of your units to fall.
- A security may not experience the future performance trends expected of it. A security selected based on a relative strength/momentum investing strategy may not perform as it is expected to perform.
- The trust invests in securities of foreign issuers, which may include companies located in emerging and/or frontier markets. These risks may include market and political factors related to the company's foreign market, international trade conditions, less regulation, smaller or less liquid markets, increased volatility, differing accounting practices and changes in the value of foreign currencies.
- The trust is not actively managed. Except in limited circumstances, the trust will hold, and continue to buy, shares of the same securities even if their market value declines.
- The sponsor may offer successive Trusts with similar portfolios thereby allowing the investor to pursue the same strategy over a number of years. Investors should consider their ability to pursue investing in successive Trusts, if available. There may be tax consequences associated with investing in the Trust and rolling over an investment from one Trust to the next.