

# **Enhanced Value II Trust**

Series 15

# A 2 Year Unit Investment Trust

# **Investment Objective**

The trust seeks to provide a high level of income and total return potential. There is no guarantee that the investment objective of the trust will be achieved.

# **Investment Strategy**

The trust intends to pursue its objective through investments in equity securities of companies and closed-end funds. The trust seeks to provide "enhanced value" by combining asset allocation and equity securities into a unified strategy. In selecting the equity securities of individual companies, the sponsor considered criteria including, but not limited to, the following:

- · High dividend paying securities;
- 1 year, 3 year and 5 year average dividend yield history; and
- 1 year, 3 year and 5 year total return performance history.

The sponsor sought to allocate the weightings of the equity securities portion of the portfolio approximately equally from four different asset classes as follows: Domestic Mid-Cap; Domestic Small-Cap; Domestic Large-Cap; International/ADR.

In addition, the sponsor selected closed-end funds that invest with a focus on income-related investment strategies from a variety of closed-end fund categories.

# Description of Portfolio

NUMBER OF ISSUES: 39 DISTRIBUTIONS: MONTHLY (if any)	INCEPTION DATE:	August 10, 2016
MINIMUM INVESTMENT  100 units (may vary by selling fir  NUMBER OF ISSUES:  39  DISTRIBUTIONS: MONTHLY (if any)	TERMINATION DATE:	August 15, 2018
(may vary by selling fir NUMBER OF ISSUES: 39 DISTRIBUTIONS: MONTHLY (if any)	INITIAL OFFER PRICE	\$10.00
DISTRIBUTIONS: 1 MONTHLY (if any)	MINIMUM INVESTMENT	100 units (may vary by selling firm)
	NUMBER OF ISSUES:	39
FST_NET_ANNUAL_1ST_VR_DISTRIBUTIONS <sup>2</sup> \$0.5358 (per unit)	DISTRIBUTIONS:1	MONTHLY (if any)
251.1421 / 14440/12 151 114 DISTRIBUTIONS. 20.5550 (per unit)	EST. NET ANNUAL 1ST YR DISTRIBUTIONS: <sup>2</sup>	\$0.5358 (per unit)

CUSIP (CASH):	83184A 101
CUSIP (REINVESTMENT):	83184A 119
FEE-BASED CUSIP (CASH):	83184A 127
FEE-BASED CUSIP (REINVESTMENT):	83184A 135
TICKER:	SMEDOX

### **Volume Discounts**

PURCHASE AMOUNT <sup>3</sup> Less than \$50,000	SALES CHARGE 3.95%
\$50,000 but less than \$100,000	3.70%
\$100,000 but less than \$250,000	3.45%
\$250,000 but less than \$500,000	3.10%
\$500,000 but less than \$1,000,000	2.95%
\$1,000,000 or greater	2.45%

# Sales Charges<sup>4</sup> (based on a \$10 public offering price)

#### Standard Accounts

Transactional Sales Charge:	Initial	1.00%
	Deferred	2.45%
Creation & Development Fee <sup>5</sup> :		0.50%
Maximum Sales Charge:		3.95%

The deferred sales charge is a charge of \$0.245 per unit and will be deducted in three monthly installments commencing on December 20, 2016. The initial and deferred sales fees do not apply to fee-based accounts. Please see the prospectus for sales charge details.

#### Fee/Wrap Accounts

ree, wap recounts		
Creation & Development Fee <sup>5</sup> :	\$0.50	
Maximum Sales Charge:	\$0.50	

<sup>1</sup>Distributions, if any, will be made commencing on September 25, 2016. The estimated net annual distribution is expected to decline over time because a portion of the securities included in the portfolio will be sold to pay for organization costs, creation and development fee and deferred sales charge. Distributions will fluctuate as a result of unitholder redemptions in addition to securities being sold within the portfolio. Distributions are also subject to the ability of issuers to make dividend payments in the future.

<sup>2</sup>Estimated Net Annual First Year Distribution per Unit is computed by dividing the estimated annual income of the underlying securities less the expense per unit by the number of units outstanding. The estimated net annual distributions for subsequent years are expected to be less than estimated distributions for the first year because a portion of the securities included in the trust portfolio will be sold during the first year to pay for organization costs, the creation and development fee and the deferred sales charge. The actual net annual distributions will vary with changes in the trust's fees and expenses and income of the underlying securities.

<sup>3</sup>The volume discount is also applied on a unit basis utilizing a breakpoint equivalent in the above table of one unit per \$10. Please see the trust prospectus for full details. These discounts are only offered during the initial offering period.

<sup>4</sup>Percentages are based on a \$10.00 per unit offering price. For unit prices other than \$10.00, percentages of initial sales charge, creation and development fee, and deferred sales charges will vary. Early redemption will still cause payment of the deferred sales charge. The table above shows the initial offering period sales charges only. <sup>5</sup>The creation and development fee is a charge of \$.050 per unit collected at the end of the initial offering period. If the price you pay exceeds \$10 per unit, the creation

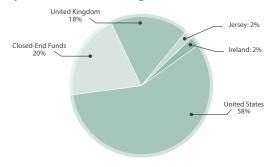
and development fee will be less than 0.50%; if the price you pay is less than \$10 per unit, the creation and development fee will exceed 0.50%. In addition to the sales charges listed, UITs are subject to annual operating expenses and organization costs.

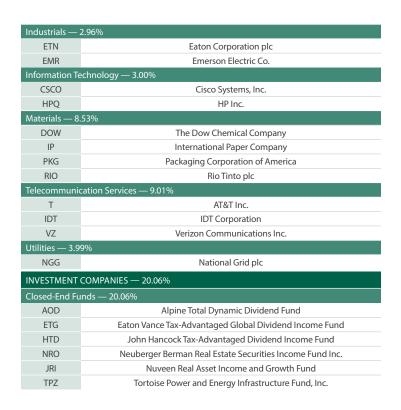
Investors should consider the trust's investment objective, risks, charges and expenses carefully before investing. The prospectus contains this and other information relevant to an investment in the trust. Please read the prospectus carefully before you invest. If a prospectus did not accompany this literature, please contact SmartTrust at (888) 505-2872 to obtain a free prospectus.

# Portfolio Holdings as of August 10, 2016:

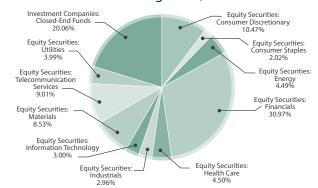
EQUITY SECURITIES — 79.94%		
Consumer Discretionary — 10.47%		
DRI	Darden Restaurants, Inc.	
MDP	Meredith Corporation	
NCMI	National CineMedia, Inc.	
RELX	RELX PLC	
WPPGY	WPP plc	
Consumer Sta	ples — 2.02%	
RAI Reynolds American Inc.		
Energy — 4.49	9%	
BP	BP p.l.c.	
Financials — 3	0.97%	
AHT	Ashford Hospitality Trust, Inc.	
CHSP	Chesapeake Lodging Trust	
CORR	CorEnergy Infrastructure Trust	
DRH	DiamondRock Hospitality Company	
LXP	Lexington Realty Trust	
ORI	Old Republic International Corporation	
RLJ	RLJ Lodging Trust	
SBRA	Sabra Health Care REIT, Inc.	
SAFT	Safety Insurance Group, Inc.	
STWD	Starwood Property Trust, Inc.	
UMPQ	Umpqua Holdings Corporation	
UBSI	United Bankshares, Inc.	
Health Care —	- 4.50%	
GSK	GlaxoSmithKline plc	
PFE	Pfizer Inc.	

# Country Allocation as of August 10, 2016:





# Portfolio Allocation as of August 10, 2016:



## **Risk Considerations**

Unitholders can lose money by investing in this trust. An investment in units of the trust should be made with an understanding of the risks related to the trust, such as the following:

- Security prices will fluctuate. The value of your investment may fall over time.
- The financial condition of an issuer may worsen or its credit ratings may drop, resulting in a reduction in the value of your units. This may occur at any point in time, including during the initial offering period.
- The issuer of a security may be unwilling or unable to make income and/or principal payments in the future. This may reduce the level of distributions the trust or the funds pay which could reduce your income and cause the value of your units to fall.
- The trust invests in shares of closed-end funds. Shares of these funds tend to trade at a discount from their net asset value and are subject to risks related to factors such as the manager's ability to achieve a fund's objective and market conditions affecting a fund's investments. The trust and funds have management and operating expenses. You will bear not only your share of the trust's expenses, but also the expenses of the funds. By investing in other funds, the trust incurs greater expenses than you would incur if you invested directly in the funds.
- The trust is considered to be concentrated in securities issued by companies in the financials sector. Negative developments in the financials sector will affect the value of your investment more than would be the case in a more diversified investment. Companies in the financial sector include banks and their holding companies, investment managers, broker-dealers, insurance and reinsurance companies and real estate investment trusts ("REITs"). Financial sector companies are especially subject to the adverse effects of economic recession, decreases in the availability of capital, changes in interest rates, changes in regulations or rules, tax law changes, loan losses, volatility in equity markets, and competition from new entrants in their fields of business.
- The trust and certain funds may invest in securities of foreign issuers, which may include companies located in emerging markets. These risks may include
  market and political factors related to the company's foreign market, international trade conditions, less regulation, smaller or less liquid markets, increased
  volatility, differing accounting practices and changes in the value of foreign currencies.
- The trust and certain funds may invest in securities of small and mid-size companies. These securities are often more volatile and have lower trading volumes than securities of larger companies. Small and mid-size companies may have limited products or financial resources, management inexperience and less publicly available information.
- The value of bonds or other fixed income securities held by the funds will generally fall if interest rates, in general, rise. No one can predict whether interest rates will rise or fall in the future.
- The trust is not actively managed. Except in limited circumstances, the trust will hold, and continue to buy, shares of the same securities even if their market value declines.
- The sponsor may offer successive Trusts with similar portfolios thereby allowing the investor to pursue the same strategy over a number of years. Investors should consider their ability to pursue investing in successive Trusts, if available. There may be tax consequences associated with investing in the Trust and rolling over an investment from one Trust to the next.